

Duct Sensor CO₂ / Humidity / Temperature

Active sensor (0...10 V) for measuring CO₂, temperature and humidity. Dual channel CO₂ technology. Optional with LCD display. NEMA 4X / IP65 rated enclosure.





Type Overview	

Туре	Output signal active CO₂	Output signal active temperature	Output signal active humidity	Display type
22DTM-11	DC 05 V, DC 010 V	DC 05 V, DC 010 V	DC 05 V, DC 010 V	-
22DTM-1106	DC 05 V, DC 010 V	DC 05 V, DC 010 V	DC 05 V, DC 010 V	LCD

- 1		
Technical Data		
Electrical data	Power supply DC	1524 V, ±10%, 1.5 W
	Power supply AC	24 V, , ±10%, 2.9 VA
	Electrical connection	Removable spring loaded terminal block max 2.5 mm ²
	Cable entry	Cable gland with strain relief Ø68 mm
Functional data	Sensor Technology	CO ₂ : NDIR (non dispersive infrared) dual channel R.H.: with stainless steel wire mesh filter
	Output signal active note	Output DC 05/10 V with Jumper adjustable Voltage output: min. 10 $k\Omega$ load
	Display LCD, Measured values: CO ₂ , temperature, r	
	Application	Air
Measuring data	Measuring values	CO₂ Temperature Relative humidity
	Measuring range CO₂	02000 ppm
	Measuring range humidity	0100% r.H.
	Measuring range temperature	050°C [30120°F]
	Accuracy CO₂	±(50 ppm + 3% of measuring value)
	Accuracy humidity	±2% between 1090% r.H. @ 21°C
	Accuracy temperature active ±0.5°C @ 21°C [±0.9°F @ 70°F]	
Materials	Cable gland	PA6, black
	Housing	Cover: Lexan, orange Bottom: Lexan, orange Seal: 0467 NBR70, black UV resistant
	Probe material	PA6, black



Technical data sheet	22DTM-11
----------------------	----------

Safety data

Ambient humidity	Max. 95% r.H., non-condensing
Medium humidity	Max. 95% r.H., non-condensing
Ambient temperature	050°C [30120°F]
Fluid temperature	050°C [30120°F]
Operating condition air flow	min. 0.3 m/s max. 12 m/s
Protection class IEC/EN	III Safety Extra-Low Voltage (SELV)
Protection class UL	UL Class 2 Supply
EU Conformity	CE Marking
Certification IEC/EN	IEC/EN 60730-1
Certification UL	cULus acc. to UL60730-1A/-2-9/-2-13, CAN/ CSA E60730-1:02/-2-9
Degree of protection IEC/EN	IP65
Quality Standard	ISO 9001

Safety notes



This device has been designed for use in stationary heating, ventilation and air-conditioning systems and must not be used outside the specified field of application. Unauthorised modifications are prohibited. The product must not be used in relation with any equipment that in case of a failure may threaten humans, animals or assets.

Ensure all power is disconnected before installing. Do not connect to live/operating equipment.

Only authorised specialists may carry out installation. All applicable legal or institutional installation regulations must be complied during installation.

The device contains electrical and electronic components and must not be disposed of as household refuse. All locally valid regulations and requirements must be observed.



Remarks

General remarks concerning sensors

Sensing devices with a transducer should always be operated in the middle of the measuring range to avoid deviations at the measuring end points. The ambient temperature of transducer electronics should be kept constant. The transducers must be operated at a constant supply voltage (±0.2 V). When switching the supply voltage on/off, onsite power surges must be avoided.

Build-up of Self-Heating by Electrical Dissipative Power

Temperature sensors with electronic components always have a dissipative power which affects the temperature measurement of the ambient air. The dissipation in active temperature sensors shows a linear increase with rising operating voltage. The dissipative power should be taken into account when measuring temperature. In case of a fixed operating voltage ($\pm 0.2~V$) this is normally done by adding or reducing a constant offset value. As Belimo transducers work with a variable operating voltage, only one operating voltage can be taken into consideration, for reasons of production engineering. Transducers 0...10 V / 4...20 mA have a standard setting at an operating voltage of DC 24 V. That means, that at this voltage, the expected measuring error of the output signal will be the least. For other operating voltages, the offset error will be increased by a changing power loss of the sensor electronics. If a re-calibration should become necessary later directly on the sensor, this can be done by means of a trimming potentiometer on the sensor board.

Application Notice for Humidity Sensors

Refrain from touching the sensitive humidity sensor/element. Touching the sensitive surface will void warranty.

For standard environmental conditions the manufacturing accuracy specified in the datasheet will be covered by the calibration warranty for two years. When exposed to harsh environmental conditions such as high ambient temperature and/or high levels of humidity, or presence of aggressive gases (i.e. chlorine, ozone, ammonia) the sensor element may be affected and readings may be outside specified accuracy. Replacement of deteriorated humidity sensors due to harsh environmental conditions are not subject of the general warranty.

Information Self-Calibration Feature CO₂

All CO₂ sensors are subject to drift caused by the aging process of the components, resulting in regular re-calibration or replacement of units. However, the dual channel technology integrates automatic self-calibration technology vs. common used ABC-Logic sensors. Dual channel self-calibration technology is ideally suited for applications operating 24/7 hours such as those in hosiptals or other commercial applications. Manual calibration is not required.

Scope of delivery

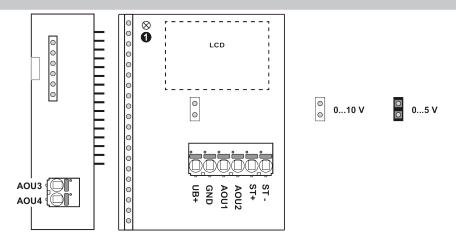
Scope of delivery Description		Туре
Mounting flange for duct sensor 19.5 mm, Plastic		A-22D-A35

Accessories

Optional accessories Description		Туре
	Replacement filter, wire mesh, Stainless steel	A-22D-A06
	Connection adapter, M20, for cable 1 x 6 mm, Multipack 10 pcs.	A-22G-A01.1

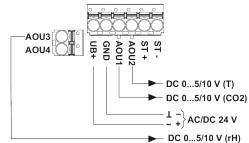


Wiring diagram



22DTM-11.. / 22DTM-51..

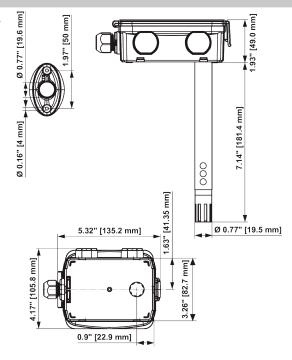
3 x DC 0...5/10 V



① Status LED

Dimensions

Dimensions



Туре	Probe length	Weight
22DTM-11	180 mm	0.28 kg
22DTM-1106	180 mm	0.30 kg